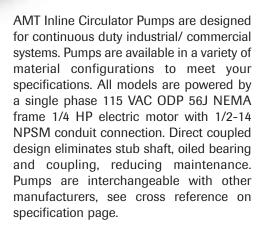
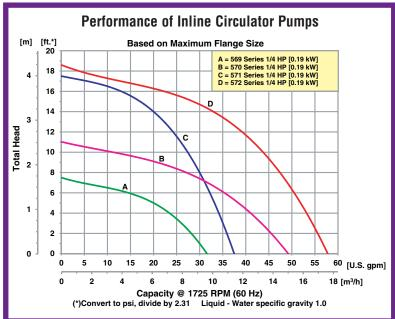


- Cast Iron or Silicon Bronze Construction
 - EPDM/EPR Mechanical Seal and Casing O-ring, Buna-N Option Available
 - Investment Cast Stainless Steel Impeller with 569/570/571
 Series, 572 Series Includes Silicon Bronze Impeller
- Accessory Mounting Flanges
 Available 3/4" to 2" NPT
- Maximum Temperature 225° F (107° C)*
- Maximum Flow 58 GPM
- Maximum Head 19 Ft. (8 PSI)
- Single Phase 1/4 HP, 1725 RPM, 115 VAC ODP 56J Motor with Overload Protection



* Maximum temperature applies to water only.





Bronze

Circulator Pump



Inline Centrifugal Circulator Pumps

Pump Dimensional & Specification Data

Model ‡	Curve	НР	PH	ENC	Voltage @ 60 Hz	Full Load Amps	A	В	С	w	H**	‡ Ship Wt. (Lbs.)
5690	Α		1	ODP	115	5.4	2.1 [5.3]	3.1 [7.9]	3.1 [7.9]	6.3 [16.0]	13.3 [33.8]	25
5700	В	1/4					2.3 [5.8]	3.4 [8.6]	3.4 [8.6]	8.5 [21.6]	13.5 [34.3]	28
5710	С	1/4					2.3 [5.8]	3.4 [8.6]	3.4 [8.6]	8.5 [21.6]	13.5 [34.3]	28
5720	D						2.3 [5.8]	3.4 [8.6]	3.4 [8.6]	8.5 [21.6]	13.5 [34.3]	28

**This dimension may vary due to motor manufacturer specifications

NOTE: Dimensions are in inches (centimeters) and have a tolerance of \pm 1/8".

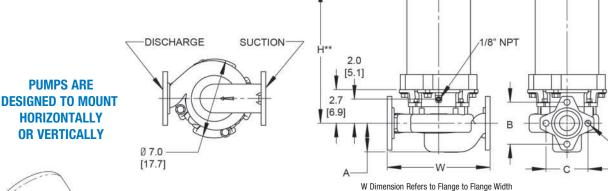
NOTE: Electric supply for ALL motors must be within $\pm\ 10\%$ of nameplate voltage rating (e.g. $230V \pm 10\% = 207$ to 253.)

569/570/571 Series - Stainless Steel Impeller

572 series – Bronze Impeller

‡ When ordering add the correct -9x suffix to model number indicating material selection XCI (-95) = Cast Iron Construction

XB (-97) = Cast Bronze Construction





Flanges Available - Standard NPT (Female) Pipe Thread

	Model Series	3/4"	1"	1-1/4"	1-1/2"	2"	Flange Face to NPT Face Thickness
	569 Series XCI	C569-90	C569-91	C569-92	N/A	N/A	3/4"
	569 Series XB	C569-93	C569-94	C569-95	N/A	N/A	3/4"
7	570 & 571 series XCI	C570-90	C570-91	C570-92	C570-93	N/A	3/4''
	570 & 571 series XB	C570-94	C570-95	C570-96	C570-97	N/A	3/4''
	572 Series XCI (-95)	N/A	N/A	N/A	N/A	C570-98	1-1/2"
	572 Series XCI (-97)	N/A	N/A	N/A	N/A	C570-99	1-1/2"

NOTE: NPT Flange Kits Include: 2 Flanges, 2 Buna-N Gaskets, 4 Bolts and Nuts

Standard Features

- · 4-Bolt Flange Allows 360° Mounting Rotation in 90° Increments
- 1/8" NPT Seal Wash/Vent Port Shipped Plugged
- EPDM/EPR Mechanical Seals and O-Rings
- · Optional Buna-N Mechanical Seal and O-Ring Available
- Close Coupled Design Reduces Maintenance Requirements
- · Standard NEMA 56J Motor Mounting Dimensions
- · Stainless Steel (300 Series) Motor Shaft

- High Efficiency Closed Impeller
- Inline Centered Design, Centerline of Ports In Line with Motor Shaft
- Maximum Working Pressure 150 PSI
- · QSP: Quick Ship Pump for Many Models

Manufacturer Cross Reference

Model Series	Flange to Flange Width*	Bell & Gossett Series	Armstrong Series	TACO Series	Dayton (Cast Iron)
569	6.4	100NFI	S-25	110	4RD16
570	8.5	HV NFI	H-32	111	4RC93
571	8.5	PR	H-41	113	4RC91
572	8.5	2NFI	S-35	120	4RC95

*Refers to B Dimensions



Manufacturer of AMT & IPT Pumps

400 Spring Street • Royersford, PA 19468 USA





005

[1.3]